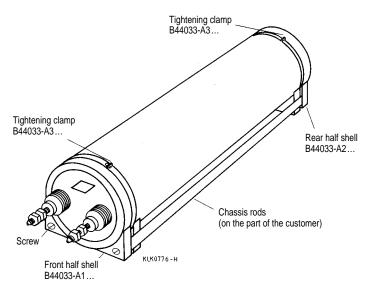
## Half shells (semicircular supports) and tightening clamps

For mounting tubular capacitors 143,5 mm and 178,5 mm in diameter. Material of the half shells: Ultramid B 3 WG 7 (35 % GFR) RAL 7024 dark grey.



Mounting (horizontal fastening):

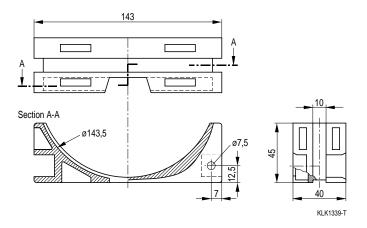
The capacitor is preassembled with the two half shells B44033-A1... and -A2... using the tightening clamps B44033-A3... and then pushed onto the rods to the rear and fixed in axial direction by means of the screws.

Capacitor diameter	Ordering code					
mm	Front half shell with end stop	Rear half shell without end stop	Tightening clamp			
143,5	B44033-A1143	B44033-A2143	B44033-A3143			
178,5	B44033-A1178	B44033-A2178	B44033-A3178			

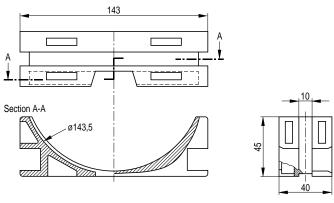
B 44 033

Half shells for capacitors 143,5 mm in diameter:

Front half shell with end stop



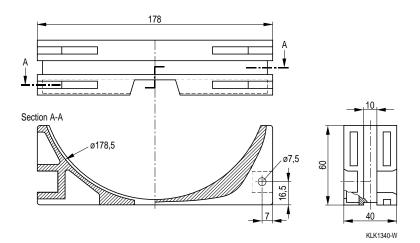
Rear half shell without end stop



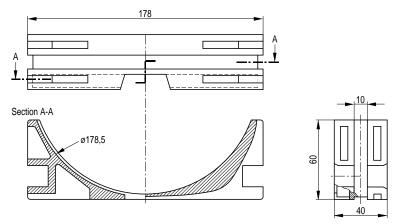
KLK0777-Q

Half shells for capacitors 178,5 mm in diameter:

Front half shell with end stop

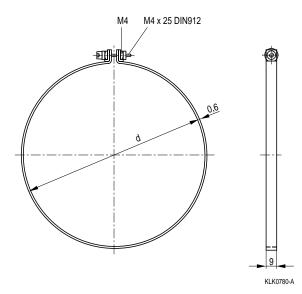


Rear half shell without end stop



KLK0861-A

Tightening clamp:



## Retainers for upright mounting

For fastening capacitors 178 mm in diameter.

The retainers consist of a fastening plate with associated clamping ring (both made of UV-resistant plastic).

Universally suitable for mounting individual capacitors or for setting up capacitor banks.

Two of these retainers are required for each capacitor.

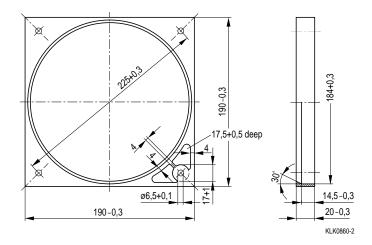


Fastening plate with inserted clamping ring

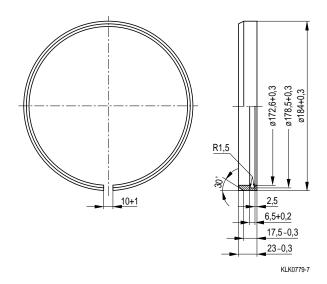
## Ordering codes

Fastening plate	B44033-A4178	
Clamping ring	B44033-A5178	

Fastening plate:



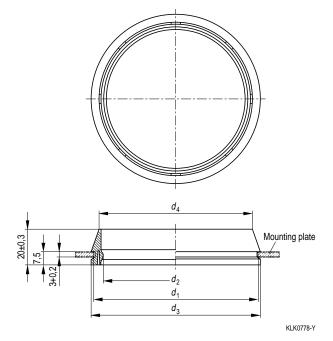
Clamping ring:



## Retaining rings for use on mounting plates

For capacitors 64 to 121 mm in diameter. Material: UV-resistant plastic

The threaded stud at the case bottom is used as second fixing point. When mounting it must be ensured that the retaining ring lies below the case crimp. The position of the crimp is indicated on the individual data sheets.



Capacitor diameter	$d_1 \pm 0,2$ (mounting plate)	<i>d</i> <sub>2</sub> + 0,5	<i>d</i> <sub>3</sub> + 0,5	<i>d</i> <sub>4</sub> + 0,5	Ordering code
mm	mm				
64	70	59	74	64	B44033-A60
79	85	74	89	79	B44033-A75
89	95	84	99	89	B44033-A85
99	105	94	109	99	B44033-A95
121	126	115	130	120	B44033-A116